

Wireless Gauge Pressure Field Unit



#### Product at a glance \_

The Accutech™ GP10 wireless gauge pressure field unit provides pressure data in a variety of ranges from 15 to 15000 PSIG. With its integrated and highly sensitive sensor design, the product may be configured to sample and transmit updates between once per second and once per minute. Transmit rate changes can also be triggered based on events that are defined in terms of measurement limits or rates of movement. This function allows for battery life optimization while providing only the data you need to record process events.

Accutech field units automatically report field data to a centralized Accutech base radio over distances of up to 3000 ft. (~1000 m). Each field unit is selfcontained, featuring an integrated 900 MHz or 2.4 GHz (license-free band), frequency-hopping, spreadspectrum transceiver and antenna, and long-lasting battery that offers 5+ years of maintenance-free service (up to 10 years depending on data rates and battery options). Accutech networks are highly scalable with the possibility of 100 field units per base radio and 256 base radios per installation. Accutech field units are housed within a weatherresistant NEMA 4X enclosure with options for a remote sensor and remote antenna on select models. Field units are available in a wide range of certifications.

## Wireless Gauge Pressure Field Unit

#### Specifications - Accutech GP10

#### General

Sensor Type	Gauge Pressure		
Location	Field Unit		
Frequency Range	900 MHz and 2.4 GHz license-free bands		

#### **Functional**

Pressure Sensor							
	Upper Range Limit (URL)		Proof Pre	Proof Pressure		ssure	
	PSIG	BAR	PSI	BAR	PSI	BAR	
	15	1	30	2	75	5	
	30	2	60	4	150	10	
	100	7	200	14	500	34	
Range	250	17	500	34	1250	86	
	1000	70	2000	138	5000	345	
	2500	170	5000	345	12500	862	
	5000	350	10000	689	20000	1379	
	10000	700	20000	1379	30000	2068	
	15000	100	30000	2068	40000	2758	
	Sensor Range psig	Accuracy					
	15	± 0.5% of full-scale reading over temperature range					
	30	± 0.5% of full-scale reading over temperature range					
	100	± 0.5% of full-scale	e reading over temp	perature range			
Accuracy	250	250 ± 0.5% of full-scale reading over temperature range					
	1000 ± 0.5% of full-scale reading over temperature range			perature range			
	2500	$\pm~0.3\%$ of full-scale reading over temperature range					
	5000	± 0.3% of full-scale reading over temperature range					
	10000	± 0.5% of full-scale reading over temperature range					
	15000	± 0.25% of full-sca	le reading over tem	perature range			
Stability	Combined zero and span stability: less than ± 0.1% of sensor URL per year at 21 °C (70 °F)						
Operating Ambient Environment	<ul> <li>-40+85 °C (-40+185 °F) electronics</li> <li>-4020 °C (-404 °F) display (with reduced visibility)</li> <li>Humidity: 095%, non-condensing</li> </ul>						
Materials of Construction	<ul> <li>Type 316 stainless steel base and diaphragm</li> <li>Standard 1.25 cm (0.5 in.) MNPT (other options available, see Model Code section)</li> <li>Epoxy-coated aluminum enclosure</li> </ul>						
Power	<ul> <li>Self-contained power with integrated battery</li> <li>1: D-cell Lithium Thionyl battery</li> <li>Battery life up to ten years of service, depending on configuration</li> </ul>						

# Accutech GP10 Wireless Gauge Pressure Field Unit

### Common Accutech Field Unit Specifications

Features				
Certifications	North America HAZLOC:  • cCSAus  • Intrinsically Safe: Exia IIC; AEx ia IIC  • Class I, Div. 1, Groups A, B, C & D, T3  • Class II, Div. 1, Groups E, F and G, T3  • Class II, T3  • Class I, Zone 0, AEx ia IIC, T3  • Class I, Div. 2, Groups A, B, C & D, T4  • Class II, Div. 2, Groups F and G, T4  • Class III, T4  ATEX/IECEx HAZLOC:  • LCIE  • Intrinsically Safe: Ex ia IIC T3  EMC & Radio:  • North America : FCC, IC  • Europe : CE Mark (R&TTE)  • Australia : C - Tick			
Local Configuration Interface	<ul> <li>Integrated LCD with membrane-switch buttons</li> <li>Display provides pressure reading and error messages, if applicable</li> <li>Configure sampling and RF parameters locally using membrane-switch buttons</li> </ul>			
Remote Configuration Interface	Accutech Manager, Windows®-based GUI software, providing network-wide monitoring and performance-management features and field unit configuration capabilities			
Network Capacity	Max. 100 field units per base radio     Max. 256 base radios per network			
Self-Diagnostics	<ul> <li>Low battery notification – indicates the need to replace the battery (approximately one month advance notification)</li> <li>Contains software and hardware that continuously monitors operation. Any sensor or device parameter that is out of specification is identified and reported</li> </ul>			
RF Characteristics	900 MHz: • 902928 MHz Frequency Hopping Spread Spectrum (FHSS), FCC certified ISM license-free band • 915928 MHz (Australia) • Data Rates: 19.2 kbps, and 76.8 kbps • Typical Electrical Transmit Power: 0.4 W maximum  2.4 GHz: • 24002483.5 MHz license-free band Frequency Hopping Spread Spectrum (FHSS) Radio • Data Rates: 50/100 kbps (FSK Modulation)			
	<ul> <li>Typical Electrical Transmit Power: +10.6 dBm</li> <li>Typical Receive Sensitivity (0.1 % BER): -102 dBm @ 50 kbps</li> <li>Typical CW Receiver Blocking Rejection: 64 dB for CW @ +/- 5 MHz, 74 dB for CW @ +/- 30 MHz</li> </ul>			
Operating Shock and Vibration	Tested per IEC 60068-2-6 (vibration) and IEC 60068-2-27 (shock)			
Random Vibration Characteristics	Tested to withstand 6 G, 15 minutes per axis from 9500 Hz			
Electromagnetic Compatibility	Operates within specification in fields from 801,000 MHz with field strengths to 30 V/m. Meets IEC 61000-6-2 General Immunity Standard and IEC 6100-6-4 compatibility emissions standard			
Output Resolution	24-bit analog-to-digital conversion			

# Accutech GP10 Wireless Gauge Pressure Field Unit

Model Code - Accutech GP10

	TBUAGPTJ1N00S005A represents a typical part number.
Model	Type
TBUAGP	Wireless Gauge Pressure Field Unit
Code	Select: RF Module Type
Т	902928 MHz band (FCC / IC)
D	915928 MHz band (Australia)
F	2.4 GHz band
-	
Code	Select: Certifications
-	Intrinsically Safe Protection
J	CSA - see certification details on previous page
Q	ATEX & IECEx - see certification details on previous page
Code	Select: Housing & Battery Pack
1	NEMA 4X Housing with 1 D-cell
1	NEMA 4X Housing with 1 D-cell
1 Code	NEMA 4X Housing with 1 D-cell  Select: Future Option
Code	Select: Future Option
Code	Select: Future Option
<b>Code</b>	Select: Future Option  None
Code  N  Code	Select: Future Option  None  Select: Antenna
Code  N  Code	Select: Future Option  None  Select: Antenna  Integral Antenna (2.4 GHz unit comes default with integral antenna and external antenna connector)
Code  N  Code	Select: Future Option  None  Select: Antenna  Integral Antenna (2.4 GHz unit comes default with integral antenna and external antenna connector)
Code  N  Code  00  04	Select: Future Option  None  Select: Antenna Integral Antenna (2.4 GHz unit comes default with integral antenna and external antenna connector)  External Antenna connector (900 MHz only, antenna and cables purchased separately)

Remote Sensor mounting with 10 ft. cable and 1/2 in. NPT fitting

### Wireless Gauge Pressure Field Unit

#### Model Code - Accutech GP10 (cont'd)

TBUAGPTJ1N00S005A represents a typical part number.

Code	Select: Sensor Mounting (cont'd)		
	For 15K PSI Sensors		
	F250 Fitting		
E	Remote Sensor mounting with 3.01 m (10 ft.) cable and F250 fitting		
	NPT Fitting - consult factory for delivery		
R	Remote Sensor mounting with 3.01 m (10 ft.) cable and 1/4 in. NPT fitting		

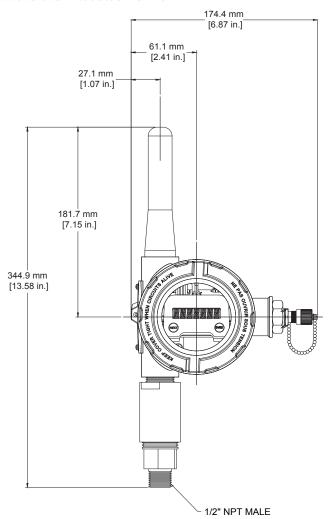
Code Select: Sensor Range

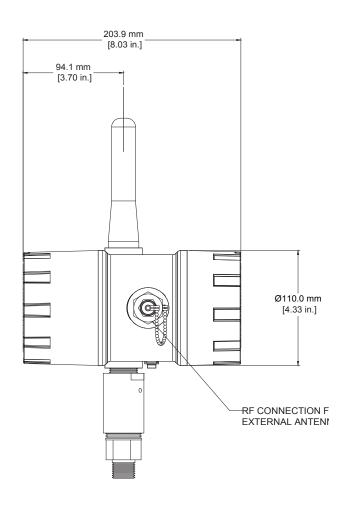
	Upper Range Limit (URL)		Proof Pressure		Burst Pressure	
	PSIG	(BAR	PSI	(BAR	PSI	(BAR
015	15	1	30	2	75	5
030	30	2	60	4	150	10
100	100	7	200	14	500	34
250	250	17	500	34	1250	86
1K0	1000	70	2000	138	5000	345
2K5	2500	170	5000	345	12500	862
5K0	5000	350	10000	689	20000	1379
10K	10000	700	20000	1379	30000	2068
15K	15000	1030	30000	206	40000	2758


Code	Future Option
А	None

Wireless Gauge Pressure Field Unit

#### Dimensions - Accutech GP10







email: sales@dp-flow.co.uk sales +44(0)1608 <u>544222</u>

