

Life Is On



Accutech RT10

Wireless RTD Temperature Field Unit

Product at a glance _

The AccutechTM RT10 wireless RTD temperature field unit provides temperature data using standard and non-standard RTDs (Resistance Temperature Detectors), including 4-wire DIN 100 platinum, SAMA 100 Ω platinum and DIN 1000 Ω platinum. Probes are available with either springloaded or direct-insertion fitting in a variety of probe lengths.

Accutech field units automatically report field data to a centralized Accutech base radio over distances of up to 3000 ft. (~1000 m). Each field unit is selfcontained, featuring an integrated 900 MHz or 2.4 GHz (license-free band), frequency-hopping, spreadspectrum transceiver and antenna, and long-lasting battery that offers 5+ years of maintenance-free service (up to 10 years depending on data rates and battery options). Accutech networks are highly scalable with the possibility of 100 field units per base radio and 256 base radios per installation. Accutech field units are housed within a weatherresistant NEMA 4X enclosure with options for a remote sensor and remote antenna on select models. Field units are available in a wide range of certifications.

Specifications - Accutech RT10

General

Sensor Type	RTD Temperature
Location	Field Unit
Frequency Range	900 MHz and 2.4 GHz license-free bands

Functional

RTD Temperature Sensor	
Temperature Range	-200800 °C (-3301470 °F)
Accuracy	Electronics accuracy: • ± 0.1% of full scale reading
	Ambient temperature effect: • ± 0.002% of reading per °C (1.8 °F) ambient temperature difference from reference condition (20 °C or 68 °F).
	Stability: • Deviation per year is less than 0.025%
	RTD accuracy: • 100 ohm platinum RTD: ± (0.15+0.002* T) for temperatures in the range -100 °C < T < 450 °C • For user-provided thermocouples see the manufacturer's data sheet.
Linearisation	RTD linearization to \pm .05 °C (0.09 °F), custom linearisation with 22-point curve
Operating Ambient Environment	 -4085 °C (-40185 °F) electronics -4020 °C (-404 °F) display (below -20 °C LCD visibility reduced) Humidity: 095%, non-condensing
Materials of Construction	Fittings: 316L Stainless Steel Epoxy-coated Aluminum enclosure
Power	 Self-contained power with integrated battery 1: D-cell Lithium Thionyl battery Battery life up to ten years of service, depending on configuration
Certifications	North America HAZLOC: • cCSAus • Intrinsically Safe: • Ex ia IIC. T3; Class I, Zone 0, AEx ia IIC. T3 • Class I, Div. 1, Groups A, B, C & D, T3 • Class II, Div. 1, Groups E, F and G, T3 • Class II, T3 • Class I, Div. 2, Groups A, B, C & D, T4 • Class II, Div. 2, Groups F and G, T4 • Class III, T4
	ATEX/IECEx HAZLOC: • Intrinsically Safe • Ex ia IIC T3 • LCIE 10 ATEX 3109 X • IECEx LCI 10.0045X
	EMC & Radio: • North America: FCC , IC • Europe: CE Mark • Australia: C-Tick

Common Accutech Field Unit Specifications

Features

Local Configuration Interface	 Integrated LCD with membrane-switch buttons Display provides pressure reading and error messages, if applicable Configure sampling and RF parameters locally using membrane-switch buttons
Remote Configuration Interface	Accutech Manager, Windows®-based GUI software, providing network-wide monitoring and performance-management features and field unit configuration capabilities
Network Capacity	 Max. 100 field units per base radio Max. 256 base radios per network
Self-Diagnostics	 Low battery notification – indicates the need to replace the battery (approximately one month advance notification) Contains software and hardware that continuously monitors operation. Any sensor or device parameter that is out of specification is identified and reported
RF Characteristics	900 MHz: • 902928 MHz Frequency Hopping Spread Spectrum (FHSS), FCC certified ISM license-free band • 915928 MHz (Australia) • Data Rates: 19.2 kbps, and 76.8 kbps • Typical Electrical Transmit Power: 0.4 W maximum
	 2.4 GHz: 24002483.5 MHz license-free band Frequency Hopping Spread Spectrum (FHSS) Radio Data Rates: 50/100 kbps (FSK Modulation) Typical Electrical Transmit Power: +10.6 dBm Typical Receive Sensitivity (0.1 % BER): - 102 dBm @ 50 kbps Typical CW Receiver Blocking Rejection: 64 dB for CW @ +/- 5 MHz, 74 dB for CW @ +/- 30 MHz
Operating Shock and Vibration	Tested per IEC 60068-2-6 (vibration) and IEC 60068-2-27 (shock)
Random Vibration Characteristics	Tested to withstand 6 G, 15 minutes per axis from 9500 Hz
Electromagnetic Compatibility	Operates within specification in fields from 801,000 MHz with field strengths to 30 V/m. Meets IEC 61000-6-2 General Immunity Standard and IEC 6100-6-4 compatibility emissions standard
	24-bit analog-to-digital conversion

Model Code - Accutech RT10

D

	TBUARTTJ1N00B0N000 represents a typical part number.
Model	Туре
TBUART	Wireless RTD Temperature Field Unit
Code	Select: RF Module Type
Т	902928 MHz band (FCC / IC)
D	915928 MHz band (Australia)
F	2.4 GHz band
Code	Select: Certifications
	Intrinsically Safe Protection
J	CSA - see certification details on previous page
Q	ATEX & IECEx - see certification details on previous page
Code	Select: Housing & Battery Pack
1	NEMA 4X Housing with 1 D-cell
Code	Select: Future Option
Ν	None
Code	Select: Antenna
00	Integral Antenna (2.4 GHz unit comes default with integral antenna and external antenna connector)
04	External Antenna connector (900 MHz only, antenna and cables purchased separately)
Code	Select: Sensor Mounting
Code S	Select: Sensor Mounting Integrated RTD (Requires selection of Type, Fitting and Probe length below)

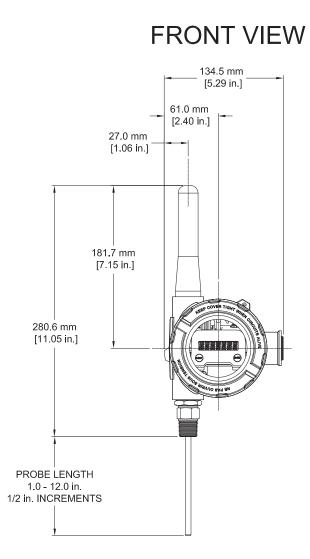
Model Code - Accutech RT10 (cont'd)

	TBUARTTJ1N00B0N000 represents a typical part number.
Code	Select: RTD Type
0	No RTD (purchased separately)
1	4-wire DIN curve 100 ohm platinum RTD

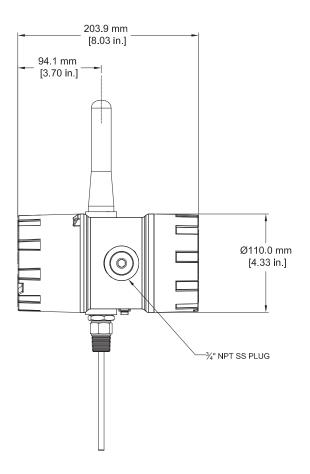
Code	Select: Fitting
Ν	No RTD (purchased separately - junction box provided for field termination)
В	Spring-loaded fitting (customer to install in thermowell)
D	Direct-insertion, welded


Code	Select: Probe Length – 0.5 in. increments only
000	No RTD (Purchased separately)
XXX	Enter Required Probe length XX . X in. as XXX (no decimal point) - contact factory for > 9 in.

Dimensions - Accutech RT10



SIDE VIEW





email: sales@dp-flow.co.uk sales +44(0)1608 <u>544222</u>

